Single Wall Oven

- 4.7 cu. ft. Capacity
- EasyClean® + Self Clean
- True Convection Technology
- 2 Heavy Duty Racks

COLOR AVAILABILITY

- SmoothTouch $^{\mathsf{m}}$ Glass Controls
- SmartDiagnosis[™] (Tag On Technology)

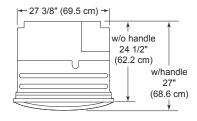


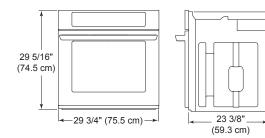




Yes Jo Jo Jo Yes Yes Yes Yes (Black Stainless Only) T- Stainless Steel Appearance D- Black Stainless Steel
do do do do fes fes fes fes (Black Stainless Only) GT - Stainless Steel Appearance BD - Black Stainless Steel
Ves Ves Ves (Black Stainless Only) ST - Stainless Steel Appearance BD - Black Stainless Steel
Yes Yes (Black Stainless Only) T - Stainless Steel Appearance BD - Black Stainless Steel
Yes Yes Yes (Black Stainless Only) T- Stainless Steel Appearance BD - Black Stainless Steel
Yes Yes (Black Stainless Only) T - Stainless Steel Appearance D - Black Stainless Steel
'es (Black Stainless Only) T - Stainless Steel Appearance BD - Black Stainless Steel
Yes (Black Stainless Only) T - Stainless Steel Appearance BD - Black Stainless Steel
T - Stainless Steel Appearance BD - Black Stainless Steel
T - Stainless Steel Appearance BD - Black Stainless Steel
BD - Black Stainless Steel
трреш инсе
VideView [™] Window
.40 / 208V, 60Hz, 4-Wire
O Amp
l.1 kW
ee Installation Diagram
asyClean® Kit (Spray Bottle &
29 3/₄ " x 29 5/₁₆ " x 24 3/₈ "
28 1/ ₂ " × 28 15/ ₁₆ " × 23 1/ ₂ "
33" x 34" x 30"
30 lbs. / 179 lbs.
Year
3

DIMENSIONS / CLEARANCES





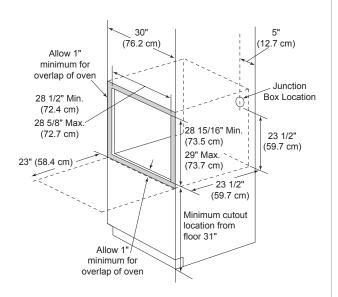


• The cabinet base platform must be able to support 325 lbs (147 kg). If the cabinet does not have a solid bottom, two braces or runners must be installed level with the bottom of the cutout to support the weight of the oven. Make sure the base is level and the front of the cabinet is square. If the cabinet base is not level, the oven glides will tend to slide out when opening the door.

28 7/8"

(73.3 cm)

- If the cabinet does not have a front frame and the sides are less than 3/4" (1.9 cm) thick, shim both sides equally to establish the cutout width.
- The junction box must be flush with the rear wall of the cabinet as shown above.
- Allow at least a 23" clearance for the door depth when it is open.
- Kitchen cabinets in contact with the oven must be heat resistant up to 194°F (90°C), and fronts of nearby units up to at least 158°F (70°C).



DIMENSIONS / CLEARANCES	
Cabinet Width	30"
Recommended Minimum Cutout Location from Floor	31"
Cutout Depth	23 1 / 2 " Min.
Cutout Width	28 1/2" Min28 5/8" Max.
Cutout Height	28 15/ ₁₆ " Min.– 29" Max.

